3027 30.1 2001:1096

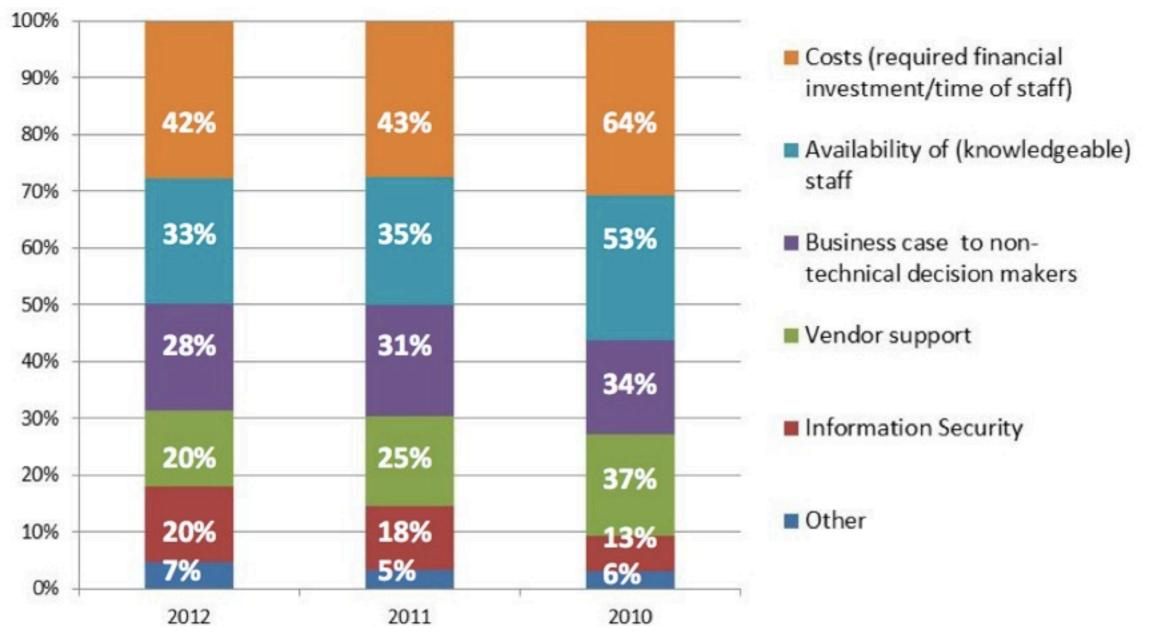
IPv6 Security

Where is the challenge?

Marco Hogewoning External Relations RIPE NCC



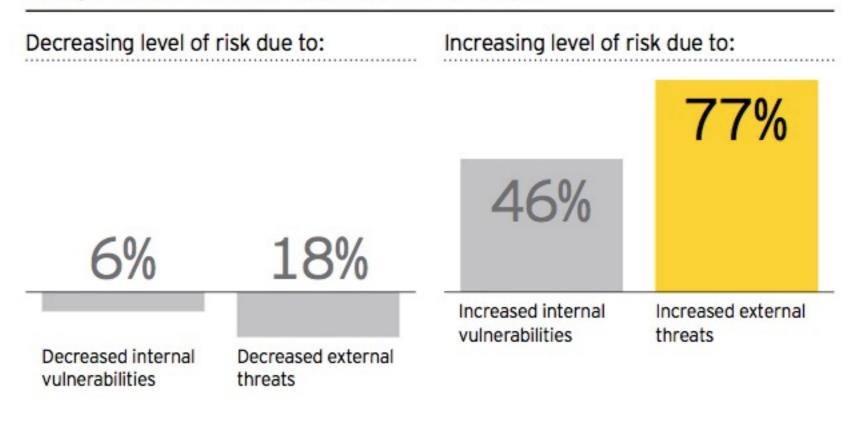
Biggest Hurdle Deploying IPv6



(NRO: Global IPv6 Deployment Survey)



Change in the risk environment in the last 12 months



(Ernst & Young: Global Information Security Survey)



085110014 5000:13be3 5-19F2:80:119 1:2209:00:80 :095:1095'

Where is the Risk?



Threat or Vulnerability?

- Threat: the potential to cause harm
 - DoS, unauthorised access, viruses

Vulnerability: a weakness that can be exploited
 Bugs, configuration errors, design flaws

 Risk: the possibility that a vulnerability will be exploited by somebody to cause harm



Human Factor

- Vulnerabilities exist because of human errors:
 - Coding errors
 - Configuration errors
 - Design flaws
- Doesn't mean it is **your** fault
 - But a lot of times you can limit the risk



851,100. cb00:13be3 9F2:80:119 09:00:80) :008:109¢

Examples

Is this IPv6 related?



Rogue Router Advertisement

- IPv6 relies on routers to announce themselves using ICMPv6 multicasts
- Protocol has little to no security
- Every machine can claim to be a router
 - Reconfigure clients to another subnet
 - Redirect or intercept traffic



Rogue Router Advertisement (IPv4)

- Every machine can start a DHCP server
 - Reconfigure clients to another subnet
 - Redirect or intercept traffic
 - -NAT44 makes it much easier to hide it
- ARP spoofing
 - Pretend I am the router by claiming its MAC address



Protection at Protocol Layer

- "RA Guard" feature
 - Filter route announcements on switches
 - On all ports except for the known router
 - Present in a lot of equipment already
- SEcure Neighbor Discovery (SEND)
 - Fix the protocol by adding verification
 - Add cryptographic certificates and signatures
 - No widespread implementation



What About Layer 2?

- Securing access to the physical network:
 - -802.1x authentication
 - Disable unused ports on switches
 - Strengthen wireless passwords
 - -MAC address counters or filters (port security)
- Lowers the risk for both protocols
 - Can protect for other vulnerabilities



085110014 5000:13be3 5-19F2:80:119 1:2209:00:80 :095:1095 51-1

Another Example



ND Table Exhaustion

- An IPv6 subnet contains 2⁶⁴ addresses
- Scanning the range triggers neighbor discovery messages to be send out
- Can result in denial of service:
 - Too many packets
 - High CPU load
 - Exhaust available memory



- Can happen on point-to-point links that don't use neighbor discovery (i.e. Sonet)
- Packet destined for a non-existing address on the point-to-point will bounce between the two routers
- Exists in IPv4 as well
 - But we learned to use small prefixes (/30, /31)



Smurf Attack (IPv4)

- Send a (spoofed) ICMP ping to a network broadcast address
- Multiple replies go to the source, causing a denial of service



- There are 2⁴⁸ MAC addresses possible
 - Minus a few reserved or in use
- Send a number of packets while changing the source MAC address:
 - Switch will run out of memory
 - Floods all packets to all ports



IPv6-Specific Measures

- ICMPv6 protocol changed in March 2006
 Prevents "ping pong" issue
- Filter or rate limit ICMPv6 Neighbor Discovery
 Not advisable, makes the attack easier
- Do they really need to talk to you?
 - Filter/rate limit inbound TCP syn packets
 - Rate limit inbound ICMPv6 (do not block!)
- Use of /127 on point-to-point links



Local Attacks Still Possible

- Securing access to the physical network:
 - -802.1x authentication
 - Disable unused ports on switches
 - Strengthen wireless passwords
 - -MAC address counters or filters (port security)
- Lowers the risk for both protocols
 - Can protect for other vulnerabilities



851,100. C000:13023 19F2:80:119 09:00:80) :008:109¢

Upper Layers

Where are you?



Vulnerabilities are Everywhere

- Most security incidents caused in the application layers:
 - Buffer overflows
 - SQL injection
 - Man-in-the-middle attacks
 - Weak authentication

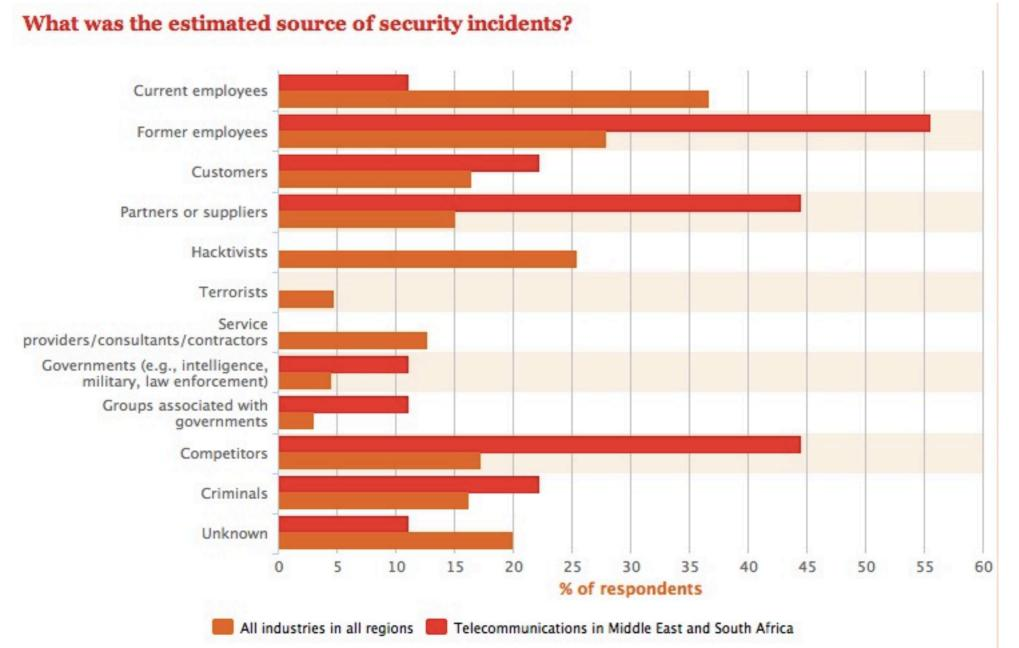


General Prevention Methods

- Don't run any unnecessary services
- Keep up to date with software patches
- Use encryption where possible
- Use two-factor authentication
- Keep it simple



Source of Incidents



(PWC: Information Security Survey)



The Human Factor

Attacks are triggered by somebody

Known vulnerabilities are ignored

• Mistakes can and will happen



Capacity Building

- Test your implementations before deploying
 Don't rely on the glossy brochure
- Build up knowledge
 - Learn to identify potential risks
 - Learn how to deal with them
- Make use of available resources
 - -Training courses and tutorials
 - Share your experiences



Improving Security with IPv6

- Multiple subnets makes it easier to separate functions or people
- Lack of NAT
 - Makes everything much more visible
 - Security moves to the end hosts
 - Forces you to think
- Somebody might already use IPv6!
 - -Using tunnels to hide what is going on



IPv6 might add some vulnerabilities

• IPv6 is not a threat

• You are the biggest risk



Questions?

marcoh@ripe.net



